J Indian Inst. Sci., March-April 1994, 74, 205-211. © Indian Institute of Science.

Pentoxygenated berbines: Total synthesis of (\pm) Omethylcapauridine and (\pm) O, O'-dimethylstephabinamine

R.S. MALI*, Y.T. BODKHE AND N.V. GULATI

Garware Research Centre, Department of Chemistry, University of Poona, Pune 411 007, India.

Received on January 27, 1994.

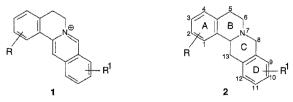
Abstract

A convenient total synthesis of pentaoxygenated berbine alkaloids; (\pm)-O-methylcapauridine(15a), (\pm) O,O'dumethylstephabinamme(15c) and a berbine(15b) is described from 3,4,5-trumethoxy-B-phenylethylamine (mescaline 12). Condensation of mescaline (12) with isochroman-3-ones (13a-c) in refluxing ethanol gives hydroxy amides (14a-c) which on Bischler-Napieralski cyclisation with POCl₃ in refluxing toluene, followed by NaBH₄ reduction, provides the berbine alkaloids 15a, 15c and berbine 15b.

Key words : Heteroatom-directed lithiation reaction, Bischler-Napieralski cyclisation, mescaline, isochroman-3ones, berbine alkaloids.

1. Introduction

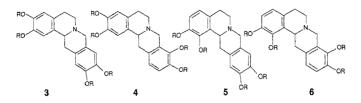
The protoberberines form an important class of isoquinoline alkaloids¹⁻³ which commonly occur in plants belonging to Berberidaceae, Ranunculaceae, Manispermaceae and Rutaceae families. The first alkaloid of this series, berberine, was isolated in 1837. These tetracyclic alkaloids occur in nature in two forms, *e.g.*, the form of quaternary salt (1) or as tertiary bases (2). The skeleton 2 is commonly known as berbine⁴ skeleton and the corresponding alkaloids as berbine alkaloids.



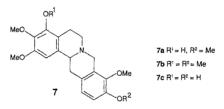
Most of the berbine alkaloids contain four oxygen functions, two each in ring A and D as shown in structures 3-6. Some pentaoxygenated berbine alkaloids have also been isolated

*For correspondence.

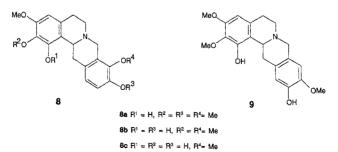
R.S. MALL et al



from natural sources. These alkaloids have three oxygen functions at 2, 3 and 4 positions in ring A and two oxygen functions at 9 and 10 positions in ring D. Thus, (-) thaicanine⁵,(7a), O-methylthaicanine⁵ (7b) and (-)thaipetaline⁶ (7c) have oxygen functions at 2, 3, 4, 9, 10 positions. The N-methyl salts of 7a and 7b have recently been isolated from natural sources⁷.

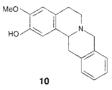


A few pentaoxygenated berbine alkaloids have three oxygen functions at 1, 2, 3 positions in ring A and two oxygen functions in ring D. Thus, in (-) capaurine⁹ (8a), (\pm) capauridine⁹ (8a), (-) capaurimine¹⁰ (8b) and (-)govadine (8c) the oxygen functions are at 1, 2, 3, 9, 10 positions. The alkaloid (-) stephabinamine¹¹ (9) has three oxygen functions in ring A and two oxygen functions at 10, 11 positions in ring D.



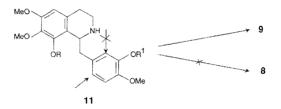
206

Though a large number of tetra- and penta-oxygenated berbine alkaloids having oxygen functions in both A and D rings have been isolated from natural sources, (\pm) bharatamine⁸ (10) is the only alkaloid which is unoxygenated in ring D.



2. Synthesis of berbine alkaloids

Though several methods are known for the synthesis of berbine alkaloids, it is reported that berbine alkaloids having oxygen functions at 9, 10 positions pose problems in their synthesis¹². Thus, benzylisoquinolines like **11** on Mannich or Bischler-Napieralski cyclisation give¹³ 10,11-oxygenated berbines **9** and not the 9, 10 oxygenated berbines **8**. To

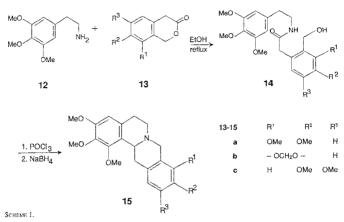


achieve the synthesis of the desired 9, 10-oxygenated berbines 8, the reactive para position in 11 is blocked by bromine before cyclisation which is removed in the end^{12, 14, 15}. After blocking the reactive position also, in some cases the desired products like 8 are obtained in poor yield¹² along with unwanted products like 9.

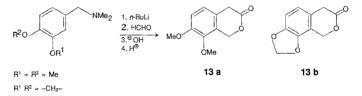
3. Isochromanone approach

We report herein a convenient synthesis of (\pm) , O-methylcapauridine(**15a**), (\pm) 1, 2, 3-trimethoxy-9, 10-methylenedioxyberbine(**15b**) and (\pm) O,O'-dimethylstephabinamine(**15c**) from 3,4,5-trimethoxy- β -phenylethylamine(**12**) as shown in Scheme 1. The 3, 4, 5-trimethoxy- β -phenylethylamine (mescaline, **12**) was prepared¹⁶ from 3,4,5-trimethoxybenzaldehyde through nitrostyrene. Isochroman-3-ones **13a** and **13b** required for the synthesis of 9,10-oxygenated berbines (**15a,b**) were synthesised from the corresponding N,N-dimethylbenzylamines using heteroatom-directed lithiation reaction¹⁷. 6,7-Dimethoxyisochroman-3-one¹⁸ (**13c**) required for **15c** was prepared from 3,4-dimethoxy phenylacetic acid using normal hydroxymethylation approach.

R.S. MALI et al



Condensation of amine 12 with isochroman-3-ones (13a-c) in refluxing ethanol provided the hydroxyamides 14a-c in 91, 80 and 83% yield, respectively. These amides (14a-c) on Bischler-Napieralski cyclisation with POCl₃ in refluxing toluene, followed by NaBH₄ reduction



of the iminium salt, furnished (\pm) O-methylcapauridine(**15a**), (\pm) **1**,2,3-trimethoxy-9, 10methylenedioxyberbine (**15b**) and (\pm) O,O'-dimethylstephabinamine (**15c**). The structures of amides (**14a-c**) and berbines (**15a-c**) were determined on the basis of their spectral and analytical data.

It is reported¹⁹ in literature that the C₈-H equatorial appears downfield in berbines having oxygen function at 9, 10 positions as compared to the C₈-protons of berbines having oxygen function at 10, 11 positions. Thus, one of the C₈-H in **I5a** and **15b** appears at δ 4.3 and 4.2, respectively, and the other one is merged in the multiplet (δ 2.5–3.65). In the case of **15c**, both the C₈-protons are merged in the multiplet (δ 2.45–3.78). The PMR spectral data for the berbines **I5a** and **15c** are in agreement with the literature values^{20, 21}.

208

4. Experimental

All mps are uncorrected. IR spectra were obtained in CHCl₃ solution on a Nicolet FT 20s IR instrument and ¹HNMR spectra in CDCl₃ on a Jeol FX 90Q instrument. Chemical shifts are expressed in δ (ppm) downfield from TMS as an internal standard and coupling constants in Hz.

N[2-(3,4,5-Trimethoxyphenyl)ethyl] (3,4-dimethoxy-2-hydroxymethyl)phenylacetamide (14a)

A solution of mescaline¹⁶(**12**, 0.650 g, 0.0031 mol) and 7,8-dimethoxyisochroman-3-one¹⁷ (**13a**, 0.60 g, 0.0028 mol) in absolute ethanol (15 ml) was refluxed for 3 h. Excess of ethanol was removed under reduced pressure to give a gummy mass. It was cooled to 0°, dry ether (5 ml) added and scratched to get a white solid which was filtered, dried and recrystallised from chloroform-*n*-hexane to yield amide **14a** (1.2 g, 93%), mp 112°, IR: 3450, 3340, 1635 cm⁻¹; ¹HNMR: 2.70 (2H, t, *J*=7Hz, N-CH₂-*CH*₂-*A*r), 3.37(2H, t, *J*=7Hz, -N-CH₂), 3.57 (2H, s, ArCH₂CO), 3.88 and 3.98 (15H, 2xs, 5xOMe), 4.67 (2H, s, -CH₂OH), 6.32 (2H, b s, eschangeable with D₂O, OH/NH). 6.45–6.98 (4H, m, ArH); MS (*m*/z): **41**9 (M'); 211, 208, 182, 164, 149. (Found: C, 62.87, H, 6.66. C₂₂H₂9NO₇ requires C, 62.99, H, 6.97%).

N[2-(3,4,5-Trimethoxyphenyl) ethyl] (3,4-methylenedioxy-2-hydroxymethyl) phenylacetamide (14b)

A solution of 12 (0.650 g, 0.0031 mol) and 7,8-methylenedioxy isochroman-3-one¹⁷ (13b, 0.60 g, 0.0031 mol) in absolute ethanol (15 ml) was refluxed for 28 h. On workup as described above, the amide 14b was obtained (1.0 g, 81%), mp 135°, IR: 3420, 3320, 1640 cm⁻¹; ¹HNMR: 2.67(2H, t, *J*=7Hz, N-CH₂-Ar), 3.43 (2H, t, *J*=7Hz, N- CH_{2-}), 3.49 (2H, s, Ar CH₂CO), 3.87 (9H, s, 3xOMe), 4.70 (2H, s, $-CH_2OH$), 5.97 (2H, s $-OCH_2O-$), 6.58 (2H, s, exchangeable with D₂O, OH/NH), 6.64–6.88 (4H, m, ArH); MS (*m*/z): 403 (M⁺), 192, 182, 167, 148. (Found: C, 62.78, H, 6.42. C₂₁H₂₅NO₇ requires C, 62.52, H, 6.25%).

N[2-(3,4,5-Trimethoxyphenyl)ethyl] (4,5-dimethoxy-2-hydroxymethyl)phenylacetamide (14c)

A solution of **12** (0.650 g, 0.0031 mol) and 6,7-dimethoxy isochroman-3-one¹⁸ (**13c**, 0.60 g, 0.0028 mol) in absolute ethanol (15 ml) was refluxed for 20 h. On usual workup as described above, the amide **14c** was obtained (1.1 g, 85%), mp 147–148°, IR: 3420, 3315, 1650 cm⁻¹; ¹HNMR: 2.65(2H t, *J*=7Hz, NCH₂– CH_2 –Ar), 3.42 (2H, t, *J*=7Hz, -N-CH₂–), 3.54 (2H, s, Ar CH₂CO), 3.82, 3.86 and 3.92 (15H, s, 5xOMe), 4.58 (2H, s, -CH₂OH), 6.27(1H, s, exchangeable with D₂O, OH/NH), 6.57 (2H, m, ArH), 6.71 and 6.88 (1H each, s, ArH); MS (*m*/z): 419(M⁺), 211, 208, 182, 167, 161, 149 and 121. (Found: C,62.77, H, 7.05. C₂₂H₂₉NO₇ requires C, 62.99, H, 6, 97%).

(±) O-methylcapauridine (15a)

To a solution of hydroxy amide **14a** (0.2 g, 0.00047 mol) in dry toluene (4 ml), phosphorus oxychloride (5 ml, 0.054 mol) was added and the reaction mixture was refluxed for 1 h. Solvent was removed under reduced pressure to give a syrupy liquid. It was dissolved in methanol (6 ml), sodium borohydride (0.5 g) added to it in lots and stirred at room temperature for 1 h and left overnight. Methanol was removed under reduced pressure to give a residue. Water (20 ml) was added to it and extracted with methylene chloride (3×10 ml).

R.S. MALLET al

It was then dried over Na₂SO₄ and evaporated under reduced pressure to give a thick mass which was chromatographed over neutral alumina using hexane–methylenechloride (1:1) as an eluant to give a solid. On recrystallisation from ethanol it furnished (±)-O-methyleapauridine (15a, 0.055 g, 30%), mp 140–142° (iit.^{22,33} mp 140–142°, 142–144°), ¹HNMR: 2.48–3.52 (8H, m, methylene and methine protons and Cs-H), 3.90 and 3.92 (15H, 2xs, 5xOMe), 4.3 (1H, d, J=15.5Hz, Cs-H), 6.60 (1H, s, Cs-H), 6.80 (1H, d, J=8Hz, Ct_1-H), 6.88 (1H, d, J=8Hz, Ct_2-H); MS (miz); 385 (M*), 220, 164; (Found: C, 68.87, H,6.99, C22H27NOs requires C, 68.55, H,7.06%).

(±) 1, 2, 3-Trimethoxy 9, 10-methylenedioxyberbine (15b)

The hydroxy amide **14b** (0.4 g, 0.00099 mol) in dry toluene (8 ml) was reacted with phosphorus oxychloride (10 ml, 0. 107 mol) as described above to give a solid which on recrystallisation from ethanol yielded **15b** (0.15 g, 41.0%), mp 140°, 'HNMR: 2.53–3.58 (8H, m, methylene and methine protons and C_8 -H), 3.90 and 3.92 (9H, 2xs, 3xOMe), 4.2 (1H, d, *J*=15.5Hz, C8-H), 5.96 (2H, S, $-OCH_2O-$), 6.50 (1H, s, Ar-H), 6.62 (1H, d, *J*=8Hz, C₁₁-H), 6.77 (1H, d, *J*=8Hz, C₁₂-H); MS (*miz*): 369 (M⁺), 220, 148; (Found: C, 68.43, H, 6.48, C₂₁H₂₃NO₅ requires C, 68.28, H, 6.28%).

$(\pm)O,O'$ -Dimethylstephabinamine (15c)

The hydroxy amide **14c** (0.2 g, 0.00047 mol) in dry toluene (4 ml) was reacted with phosphorus oxychloride (5 ml, 0.054 mol) as described above to give a solid. On recrystallisation from ethanol it provided **15c** (0.078 g, 42.4%), mp 150–152° (lit.²¹ mp 151–152°), ¹HNMR: 2.45–3.79 (9H, m, methylene and methine protons), 3.81 (15H, m, 5x OMe), 6.50 (1H, s, Ar-H), 6.68 (2H, m, Ar-H); MS (m/z): 385 (M⁺), 220, 164; (Found: C, 68.54, H, 7.33. C₂₂H₂₇NO₈ requires C, 68.55, H, 7.06%).

Acknowledgement

We thank Mrs J.P. Chaudhari and Mr A. P. Gadgil for spectral and analytical data. YTB and NVG thank the CSIR, New Delhi, for the award, respectively, of a Junior Research Fellowship and Pool Officership.

References

| 1. | Santavy, F. | The alkaloids: Chemistry and physiology (Manske, R.H.F. and Rodrigo, R.G.A. (eds)), Vol.17, Ch.4, pp. 439-461, 1979, Academic Press. |
|----|--|--|
| 2. | Kametani, T. | The chemistry of the isoquinoline alkaloids, Ch.10, pp. 109–128, 1969, Hirokawa Pub. Co. |
| 3. | Pai, B. R., Nagarajan, K. and Natarajan, S. | Heterocycles, 1977, 6, 1377-1439. |
| 4. | PANDEY, G. P. AND TIWARI, K. P. | Synth. Commun., 1979, 9, 895–900. |
| 5. | RUANGRUNGSI, N., LANGE, G.L. AND LEE, M. | J. Nat. Prod., 1986, 49, 253-258. |

210

| 6. | LAVAULT, M., GUINAUDEAU, H., BRUNETON, J., SEVENET, T. AND | Phytochemistry, 1990, 29, 3845-3847. |
|-----|---|--|
| 7. | Hadi, H. A. Kanyinda, B., Vanhaelen-Fastre, R., Vanhaelen, M. and Ottinger, R. | J. Nat Prod., 1992, 55, 607-612. |
| 8 | Pakrashi, S. S., Mukhopadhyaya, R., Dastidar, P. P. G., Bhattachariya, A. and Ali, E. | J. Indian Chem Soc , 1985, 62, 1003–1007. |
| 9. | MANSKE, R. H. F. AND HOLMES, H. L. | J. Am. Chem Soc., 1945, 67, 95-98. |
| 10. | KANEKO, H. AND NARUTO, S. | Yakugaku Zasshi, 1971, 91, 101–108. |
| 11. | Chen, CH., Chen, TM. and Lee, C. | J. Pharmac Sci., 1980, 69, 1061-1065. |
| 12. | Govindachari, T. R. | J. Indian Chem Soc , 1985, 57, 353-358. |
| 13. | Ѕнамма, М. | The isoquinoline: Chemistry and pharmacology, Ch. 16, pp. 271-280, 1972, Academic Press. |
| 14. | Kametani, T., Iida, H., Kikuchi, T., Ohkubo, K. and Fukumoto, K. | Chem. Pharmac Bull, 1969, 17, 1051-1054. |
| 15. | Kamegaya, T. | Japan 74 20,800. Chem. Abstr., 1975, 82, 73291y. |
| 16. | BENINGTON, F. | J. Am Chem. Soc, 1953, 73, 1353. |
| 17. | Narsimhan, N. S., Mali, R. S. and Kulkarni, B. K. | Tetrahedron, 1983, 39, 1975-1982. |
| 18. | FINKELSTEIN, J. AND BROSSI, A. | Org. Synth., 1976, 55, 45-48. |
| 19. | CHEN, C. Y. AND MACLEAN, D. B. | Can J. Chem., 1968, 46, 2501-2506. |
| 20. | Tourwe, D., Binst, G. V. and Kametani, T. | Org. Magn. Resonance, 1977, 9, 341-346 |
| 21. | DEAN, R.T. AND RAPOPORT, H. | J. Org. Chem., 1978, 43, 2115-2122. |
| 22. | Kametani, T., Iida H., Honda, T. and Ihara, M. | J Heterocycl. Chem., 1970, 7, 491–493. |
| 23. | Kametani, T., Fukumoto, K., Ihara, M., Viite, A. and | J. Org. Chem., 1975, 40, 3280-3283. |

Koizumi, H.